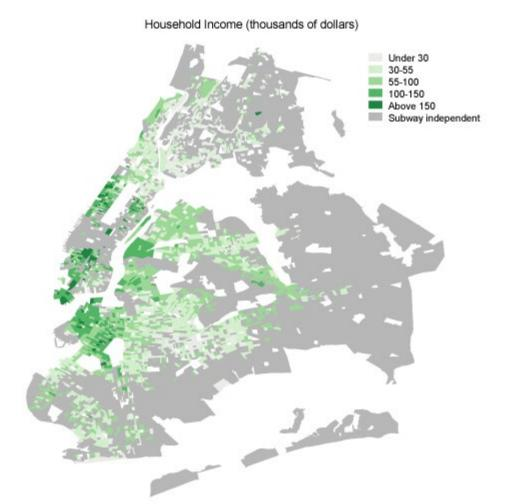
## Why New York City Subway Delays Don't Affect All Riders Equally

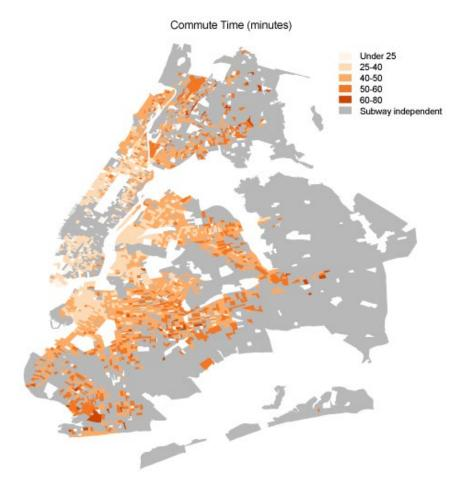
Nicole Gorton Maxim Pinkovskiy

### Motivation

- Quality of subway an increasingly salient issue for New Yorkers
- Half of all New Yorkers in Manhattan, Brooklyn, the Bronx and Queens take the subway to work
- Subway riders are widely distributed across the city and across the income distribution.
- However, commute duration is more sensitive to income for subway riders than for people who walk or take taxis or buses

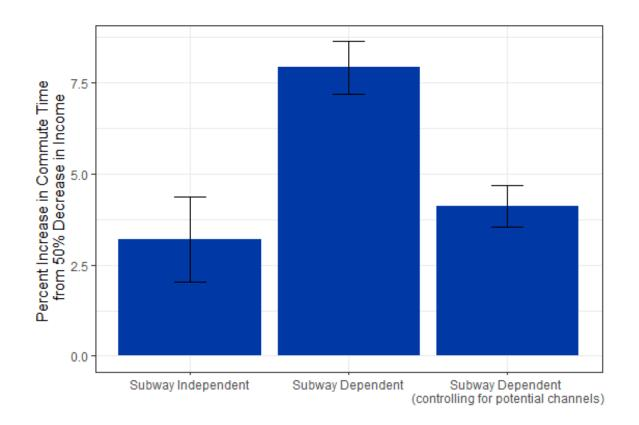
## Richer Areas of NYC Have Lower Commute Times





- All data from 2012-2016 American Community Survey
- Grayed out areas are places where most people don't use the subway to get to work

#### Income a More Powerful Predictor of Commute Time Among Subway Riders



- Data from 2012-2016 ACS and authors' calculations.
- Tick marks show statistical uncertainty in estimated relationship

#### Income a More Powerful Predictor of Commute Time Among Subway Riders (II)

- Subway dependent places have a much stronger relationship between income and commute length than subway independent places.
- This difference disappears if you control for
  - distance to Manhattan
  - number of nearby subway lines, and
  - number of nearby subway stations.
- Consistent with subway access being an expensive good that is better provided in richer neighborhoods.

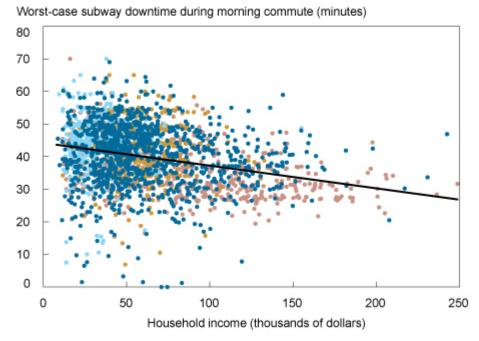
## Subway Delays and Income

- People might plan their commutes around the maximum time it takes to get to work rather than average time, since lateness may have significant consequences.
- The further that people live from work, the more chances to encounter delays.
- Therefore, people living on the outskirts who tend to be lower income may be disproportionately affected by delays.

# Subway Downtime Disproportionately Affects the Poor

Duration of Worst-Case Downtime Declines as Household Income Rises

> Census block groups by borough: Bronx Brooklyn Manhattan Queens — Best Fit



Sources: 2012-16 American Community Survey Five-Year Estimates; Metropolitan Transit Authority; authors' calculations.

- We collected 4 months' worth of realtime data on subway downtime in NYC by scraping MTA website.
- We simulated the worst-case subway downtime that people living in different neighborhoods of New York encountered if they were taking the subway to Manhattan.
- The neighborhoods with the worst case subway downtime are disproportionately populated by the poor.

## Concluding Thoughts

- We have shown that the poor bear the brunt of subways getting worse as they live in the areas with lowest subway access.
- The poor may also be less flexible in limiting damage from subway delays (e.g. by getting a taxi).
- Long subway delays mean people risk losing pay, or even jobs.
- Long commutes decrease amount of time people have to take care of their health, their children and to invest in their skills.